

LUXOR-22P series

220W switching power supply



Features

- AC input voltage range selected by switch.
- Small volume, low weight, high efficiency.
- Protections: short circuit/over load/over voltage/over temperature.
- · Cooling by free air convection.
- LED indicator for power on.
- 100% full load burn-in test.
- · 2 years warranty.

Specification



Model		LUXOR-22P5	LUXOR-22P12	LUXOR-22P15	LUXOR-22P24
Output	DC Voltage	5V	12V	15V	24V
	Voltage tolerance	±1%	±1%	±1%	±1%
	Rated current	37A	18.4A	14.7A	9.2A
	Current range	0 ~ 30A	0 ~ 13.4A	0 ~ 10.7A	0 ~ 6.7A
	Rated power	185W	220W	220W	220W
	Ripple&noise	150mVp-p	150mVp-p	180mVp-p	200mVp-p
	DC voltage ADJ. range	±10%	±10%	±10%	±10%
	Setup, rise, hold up time	1000ms, 100ms, 30ms/230VAC			
Input	Voltage range	90 ~ 132VAC/180 ~ 264VAC (selected by switch) 47 ~ 63Hz, 255 ~ 373VDC			
	AC current	5.0A/115V 2.5A/230VAC			
	Efficiency	80%	83%	83%	85%
	Inrush current	Cold start 18A/115V 36A/230VAC			
	Leakage current	<3.5mA/240VAC			
Protection	Overload	Rated output power 110% ~ 150% Start overload protection			
		Protection type: hiccup mode, auto-recovery after fault condition is removed			
	Over voltage	Rated output power 115% ~ 135% Start overload protection			
		Protection type: hiccup mode, auto-recovery after fault condition is removed			
	Over temperature	≥85°C±5°C (TSW1 detect on heat sink of power transistor)			
		Protection mode: cutoff output, auto-recovery after temperature become normal			
Environment	Working temp, humidity	-10°C ~ +60°C; 20% ~ 90% RH (Please refer to "derating curve")			
	Storage temp, humidity	-20°C ~ +85°C; 10% ~ 95% RH Non-condensing			
	Withstand vibration	10 ~ 500Hz, 2G 10 min/1 Cycle, Period for 60min, Each axes			
Safety	Withstand voltage	I/P-O/P: 1.5KVAC I/P-FG: 1.5KVAC O/P-FG: 0.5KVAC			
	Isolation resistance	I/P-O/P: I/P-FG, O/P-FG: 100M Ohms/500VDC			
Fit standard	Safety standard	EN61347-1; EN61347-2-13			
	EMC standard	EN55015; EN61547			
Others	Weight	0.70kg			
	Dimension	199*99*48mm (L*W*H)			
	Packing	0.70kg/24pcs/17.5kg	1/1.20CUFT		

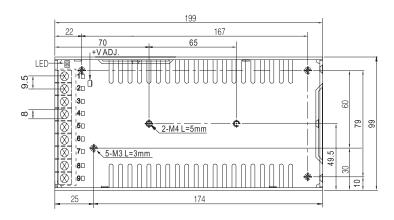
Note:

- 1. All parameters NOT specially mentioned are measured at 230VAC input, rated load and 25°C of ambient temperature.
- 2. Ripple & noise are measured at 20MHz of bandwidth by using a 12" twisted pair-wire terminated with a 0.1uf & 47uf parallel capacitor.
- 3. Tolerance: includes set up tolerance, line regulation and load regulation.



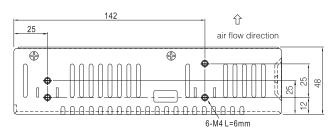
Mechanical specification

Unit mm

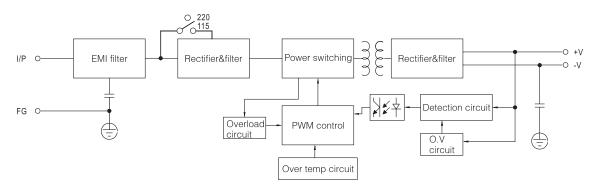


Terminal Pin No. Assigment

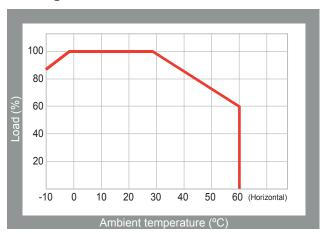
Pin No	Assignment		
8	AC/L		
9	AC/N		
7	FG ±		
4~6	DC OUTPUT -V		
1~3	DC OUTPUT +V		



Block diagram



Derating curve



Static characteristics

