

Pleomax LR6 Product Specification

Edition: 2016-11

1.0. SCOPE

Scope: This specification defines the technical requirements for alkaline cell, Zn/MnO2, LR6 Size.

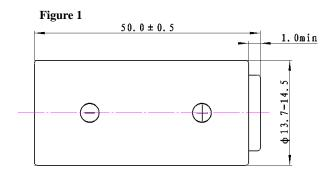
2.0. Reference standards

IEC60086-1: 2011 《Primary batteries-part 1: General》

IEC60086-2: 2011 《Primary batteries-part 2: Physical and technologic specifications》 IEC60086-5: 2011 《Primary batteries-part 5: Safety of batteries with aqueous electrolyte》

3.0. Mechanical requirements

3.1. Physical:



3.2. Weight

Weight range per cell: 24±1 g.

4.0. Electrical requirements

4.1. Nominal voltage: 1.5 V

4.2. Open-circuit voltage	OCV		
Min.:	1.50V		
Max.:	1.68V		



4.3. Cell service life

Unless otherwise stated, all measurements are to be performed at a <u>Standard Environment</u> of $20\pm2\,^\circ\text{C}$, $55\pm20\%$ R.H..

Table 1 cell service life

					Minimum Average Duration				
AA	Application	Power Load	Cycle Time	Cutoff Voltage	Initial	After 12 months storage	After 36 months storage	After 60 months storage	unit
	Radio/Clock	43Ω	4h/d	0.9	90	82.8	76.5	67.5	h
	Recorder ¹⁾	10Ω	1h/d	0.9	18.5	17	15.7	13.9	h
	Motor/Toy	3.9Ω	1h/d	0.8	7	6.4	6	5.3	h
	Remote control	24Ω	15s/m, 8h/d	1	45	41.4	38.2	33.8	h
	Photo flash	1000mA	10s/m, 1h/d	0.9	300	276	255	225	pulse
	CD/Electronic games	250mA	1h/d	0.9	7.0	6	5.5	4.8	h
	Digital still camera	1.5W- 2s/ 0.65W- 28s	5m/1h, 24h/d	1.05	50	46	42	37	pulse
	Digital audio ²⁾	100mA	1h/d	0.9	20	18.4	17	15.0	h
	Portable lighting ²⁾	3.3Ω	4m/h, 8h/d	0.9	190	175	162	142	min
	*	10Ω	24h/d	0.9	19	17.5	16.2	14.3	h
Note	1) The item is canceled in IEC edition 3.0 (2011-03) 2) The item is add in IEC edition 3.0 (2011-03) * The item is established by Factory								

5.0. Safety of batteries

Table 2 Test and requirements

Test		Misuse simulation	requirements
Electrical	D	Incorrect installation	No fire(NF)
			No explosion (NE)
	E	External short circuit	No fire(NF)
			No explosion (NE)
	F	overdischarge	No fire(NF)
			No leakage and distortion
Temperature	G	High temperature store	No leakage

5.1. TEST D - incorrect installation (four batteries in series)

5.1.1. Test procedure (5 groups)

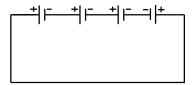
Four undischarged batteries of the same brand, type and origin shall be connected in series with one reversed (B1) as shown in figure 2. The circuit shall be connected for 24 h or until the

SAMSUNG C&T

battery case temperature has returned to ambient temperature.

The resistance of the inter-connecting circuitry shall not exceed 0.1Ω .

Figure 3



5.1.2. requirements

See table 2.

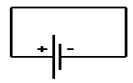
5.2 TEST E – External short circuit

5.2.1 Test procedure (5 groups)

An undischarged battery shall be connected as shown in figure 3. The circuit shall be connected for 24 h or until the battery case temperature has returned to ambient temperature.

The resistance of the inter-connecting circuitry shall not exceed 0.1Ω .

Figure 4



5.2.2. requirements

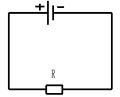
See table 2.

5.3. Test F- Overdischarge

5.3.1. Test procedure (5 groups)

After have finished discharging under the stated condition, continue discharge, until the on-load voltage falls to 40% of the nominal voltage.

Figure 5



5.3.2. requirements

See table 2.

5.4. Test G – High temperature

5.4.1. Test procedure

Batteries stored in the condition of 60° C, $90\% \pm 5\%$ R.H. for 20 days.

5.4.2. requirements

See table 2.

6.0. Heave metal contents

Mercury limit (per battery weight)

Cadmium limit (per battery weight)

Lead limit (per battery weight)

15ppm

7.0. Shelf life: 60 months.