







Resistant to solvents



Saltwater resistant



UV resistant



IP67 Inmersion Protection



LK08 protection



Beam angle

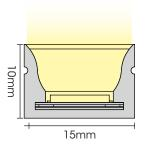


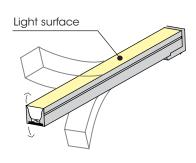
# **BRIEF PARAMETERS**

Forward Voltage:	24VDC
Power:	<15W/m
CRI:	90+
Led color:	White
Wave length:	2700-6500K
Width:	15mm
Thickness:	10mm
Min. Bending diameter	≥100mm
IP grade	IP67 / IP65 (Depending on the connectors used: factory or mounted)

# FRONT VIEW Vertical Bending

Vertical Bending
Vertical bending against
the light surface







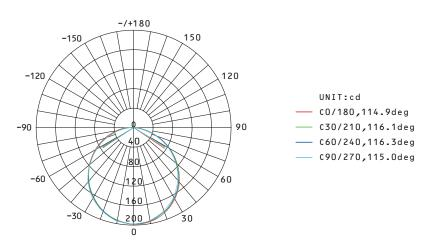
## **PRODUCT FEATURES**

- Dimension: 10x15mm.
- Led strip inside: 180led/m SMD2835.
- Special design, still works however inner FPC board damaged in one or more pieces.
- Constant voltage, Max. run (single end feed): 5m/pcs, 100mm as a min. section with the fast connectors.
- End cap designed by the same width as the tape light; power cords with 3 directions: Straight powered, Side powered, Back powered.
- With matte treatment, smooth surface and resistant to dust.

## **OPTICAL PARAMETER**

Item	Color/CCT	Lumen/m	Power/m	Voltage	Light efficiency	CRI (Ra)	Max. Run (single end feed)	Minimum section	Color tolerance
NL-1015V-BH	2700K	1123Lm	<15W	24VDC	75Lm/W	90+	5m	100mm	SDCM<3
NL-1015V-BC	3000K	1195Lm	<15W	24VDC	80Lm/W	90+	5m	100mm	SDCM<3
NL-1015V-BN	4000K	1267Lm	<15W	24VDC	84Lm/W	90+	5m	100mm	SDCM<3
NL-1015V-BF	6500K	1267Lm	<15W	24VDC	84Lm/W	90+	5m	100mm	SDCM<3

## LUMINOUS INTENSITY DISTRIBUTION DIAGRAM

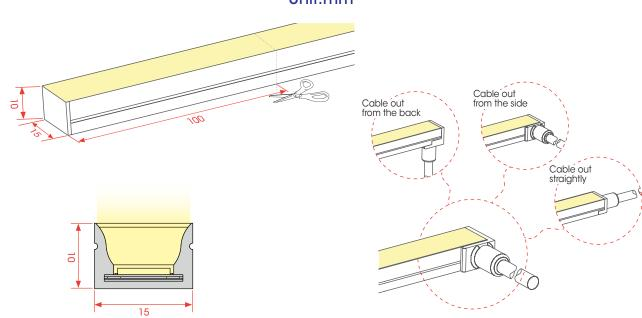


AVERAGE BEAM ANGLE(50%):115.6 DEG



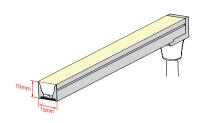


# DIMENSIONS AND OUTLET DIRECTION Unit:mm

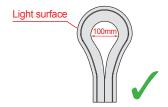


## **NEON LED STRIP INSTRUCTION AND CAUTION**

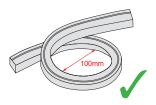
### **Light Profile**



### **Correct bending way**



Face to the light surface fold the strip, the minimum bending diameter is 100mm.



Light surface upwards, the strip is bendable to right or left naturally, the minimum bending diameter is 100mm.

### **Bending direction Profile**





### **Incorrect bending way**



Face to the side surface, (as the picture shows) Do not bend downward to damage the strip.



Face to the side surface, (as the picture shows) Do not bend upward to damage the strip.



(as the picture shows)
please do not twist
the strip, or it will be
damaged.