





# 1. Scope

The purpose of the document is to specify the functional requirements of a 60W switching power supply.

## 2. Input characteristics

| Input Current   | 1.5Amps max At any input voltage and rated, DC output rated load |                    |  |  |
|-----------------|--|--------------------|--|--|
| Input Frequency | Rated frequency<br>Variation frequency                           | 50/60Hz<br>47-63Hz |  |  |
|                 | Variation range  | 90-264VAC          |  |  |
| Input Voltage   | Rated voltage  | 100~240VAC         |  |  |

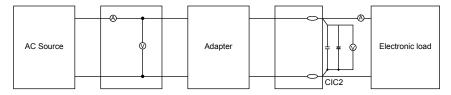
## 3. Output characteristics

| Power output |           |            |           |              |  |  |  |
|--------------|-----------|------------|-----------|--------------|--|--|--|
| Voltage      | Min. Load | Rated Load | Peak Load | Output power |  |  |  |
| 24VDC        | 0.00A     | 2.5A       |           | 60W          |  |  |  |

| Combined Load/Line Regulation |           |            |           |              |  |  |
|-------------------------------|-----------|------------|-----------|--------------|--|--|
| Voltage                       | Min. Load | Rated Load | Peak Load | Output power |  |  |
| 24VDC                         | 0.00A     | 2.5A       | ±3%       | ±5%          |  |  |

### 3.1 Ripple and Noise

Output Ripple voltage is 300mV peak to peak or less. (100Vac 60Hz/240Vac 50Hz).



#### Measured methods:

\* The ripple is measured from peak to peak with band width limit of 20MHz (C1:0.1uF Ceramics capacitor C2:47uF/50V Aluminum capacitor under DC output full load, AC nominal input 25°C ambient temperature).

#### 3.2 Turn on delay time

3 Second Max.at 100Vac input and output Max.load

#### 3.3 Rise time

40 mS Max.at 100Vac input and output Max load.

#### 3.4 Hold up time

5 mS Min.at 100Vac input and output Max.Load.

#### 3.5 Efficiency

74% Min. at 115Vac input and output Max.Load. 74% Min. at 230Vac input and output Max.Load.

### 3.6 Standby Power

Rated Voltage: 100~240Vac 0.3W max



# **4. PROTECTION FUNCTION**

#### 4.1 Short circuit protection

The power supply will be auto recovered when short circuit faults remove.

#### 4.2 Over current protection

The power supply will be auto recovered when over current faults remove.

**4.3** Output voltage achieve over voltage protection point.will auto protection without output.be capable of auto-recovery function.

## 5. ENVIRONMENTAL REQUIREMET

#### 5.1 Operating Temperature

0°C to 40°C, Full load, Normal operating.

5.2 Storage Temperature: -10°C to 80°C With package.

#### 5.3 Relative humidity

25%(0°C)~75%(40°C)RH, 72Hrs, Full load, Normal operating.

# 6. SAFETY AND EMI REQUIREMENT

6.1 Safety: Comply with EN62368.

6.2 Insulation Resistance: 500VDC primary to the secondary input impedance of 100MΩ (Min).

#### 6.3 Dielectric withstand Hi-Pot

HI-POT-- primary to secondary 3000Vac 5mA 1min.



### 6.4 EMI standard

Meets the Limits of

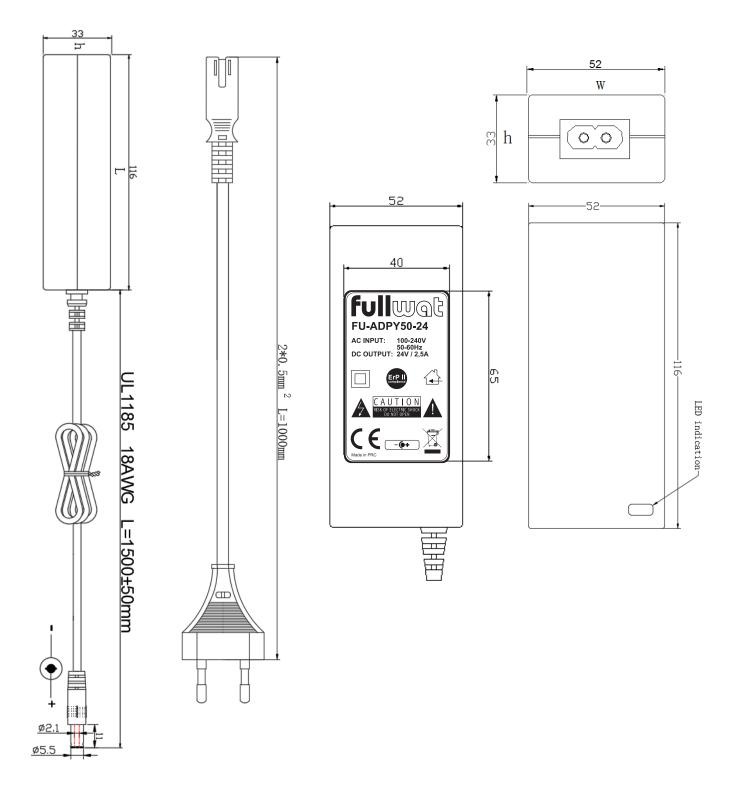
<1>. EN55032 class B rules

### 7. Enclosure

The power supply size: L116 x W52 x H33mm

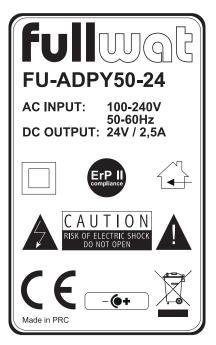


# **Outline dimensions**





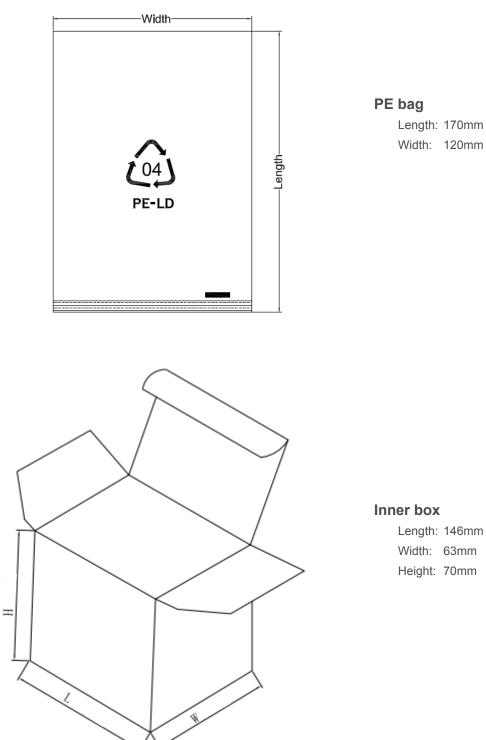
# LABEL



40 x 65 mm



# **Packing step**

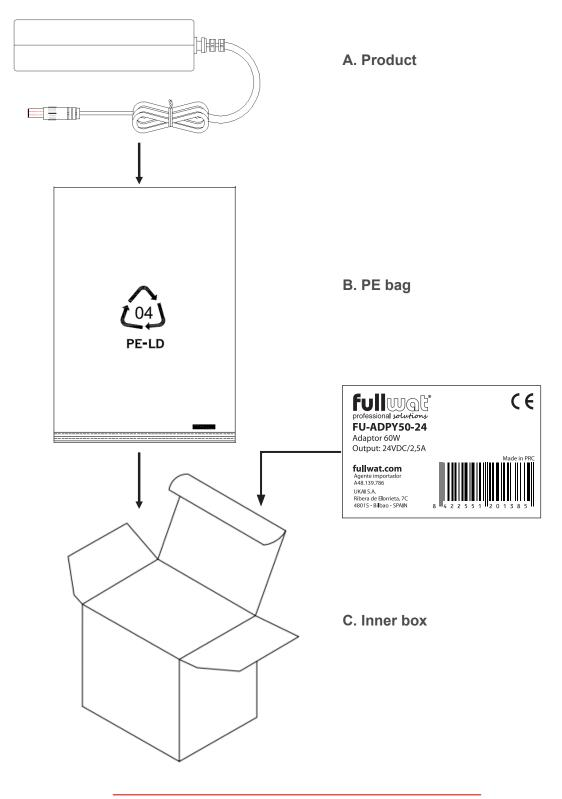


Length: 170mm Width: 120mm

www.fullwat.com

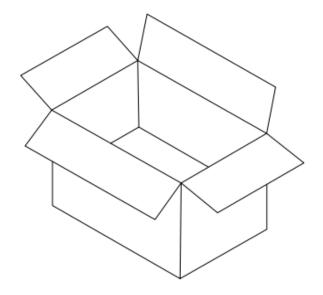


# **Packing step**





# **Packing step**



### **Packing request**

Packaging Outsidebox: 340L\*310W\*370H Quantity: 50PCS/CTN

#### Remarks

- 1. Firstly, put the product into PE bag according to the picture "A/B".
- 2. After finishing the first step, then put the product into white box according to the picture "C".
- 3. Then put the product into outer carton.
- 4. When packing finished, then seals the carton and labels the mark.
- 5. Through the QA inspection, the products can be shipped.