







Resistant to solvents



Saltwater resistant



UV resistant



IP67 Inmersion Protection



LK08 protection



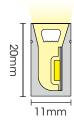
Beam angle

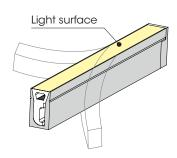


BRIEF	PARA	METERS
--------------	------	--------

Forward Voltage:	24VDC
Power:	<15W/m
Led color:	White
Wave length:	2700-6000K
Width:	11mm
Thickness:	20mm
Min. Bending diameter	≥120mm
IP grade	IP67 / IP65 (Depending on the connectors used: factory or mounted)

SIDE VIEW
Horizontal Bending
Horizontal bending against
the light surface







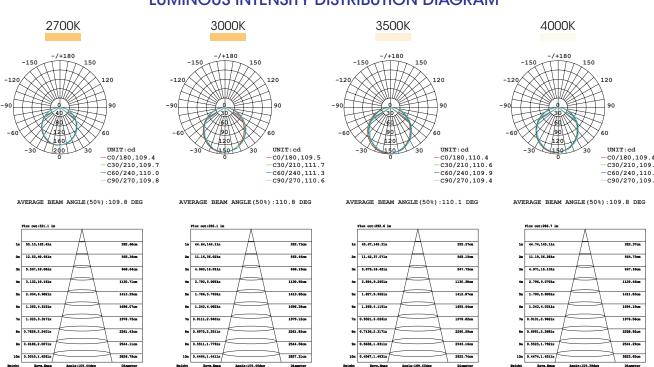
PRODUCT FEATURES

- Dimension: 11x20mm.
- · Led strip inside: 160led/m SMD2835.
- IP67 silicon extrusion neon flex, horizontal bending.
- Perspective marking precisely with 100% accurate: we're the first one to use the perspective marking machine to make neonflex in error-free cutting point.
- With matte treatment, smooth surface and dustproof.
- · Same width end cap as the strip.
- Power cord with 3 directions: Straight powered, side powered, back powered.
- In one cuttable group, if one LED broken, others will still working without dark area.
- Special design, still works however inner FPC board damaged in one or more pieces.
- Constant voltage design, Max.run (single end feed): 5m/pcs, 100mm as a min. section with the fast connectors.

OPTICAL PARAMETER

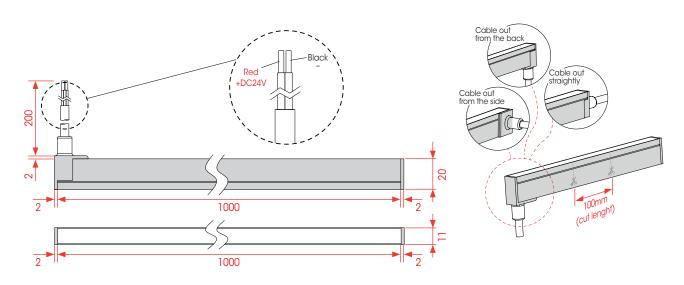
Item	Color/CCT	Lumen/m	Power/m	Voltage	Light efficiency	CRI (Ra)	Max. Run (single end feed)	Minimum section	Color tolerance
NL-1120H-BH	2700K	400Lm	<15W	24VDC	26Lm/W	90+	5m	100mm	SDCM<6
NL-1120H-BC	3000K	400Lm	<15W	24VDC	26Lm/W	90+	5m	100mm	SDCM<6
NL-1120H-BCN	3500K	410Lm	<15W	24VDC	27Lm/W	90+	5m	100mm	SDCM<6
NL-1120H-BN	4000K	420Lm	<15W	24VDC	28Lm/W	90+	5m	100mm	SDCM<6
NL-1120H-BF	6000K	420Lm	<15W	24VDC	28Lm/W	90+	5m	100mm	SDCM<6

LUMINOUS INTENSITY DISTRIBUTION DIAGRAM



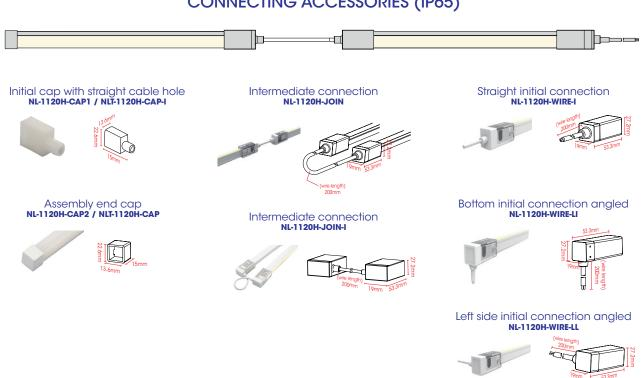


DIMENSIONS AND OUTLET DIRECTION Unit:mm



Notice: End cap with the same width as the tape light.

CONNECTING ACCESSORIES (IP65)







INSTALLATION ACCESORIES

Aluminium Buckle - NL-1120H-CLIP

13x23.5 x25mm



Screw 15x3.5mm



Lenght	1000mm
Buckle	4pcs
Screw	4pcs



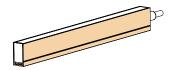


Aluminium profile - NL-1120H-PF-AL

13x23.5x2400mm



Lenght 2440mm

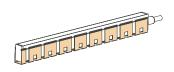




Bendable serrated profile - NL-1120H-PF-S 12.5×19.5×1000mm



Lenght	2020mm
Screw	6pcs

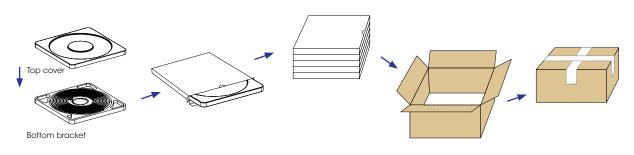








PACKAGING



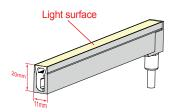
Light length	Plastic box dimension	White box dimension	Numbers of white box	Carton dimension
1m	275x275x30.5mm	275×35×275mm	40pcs	570×570×380mm
5m	385×385×35mm	390×40×390mm	10pcs	410×410×430mm
10m	480×480×35mm	485×40×485mm	5pcs	505×505×230mm



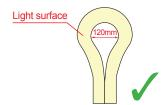


NEON LED STRIP INSTRUCTION AND CAUTION

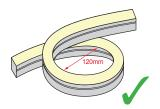
Light Profile



Correct bending way

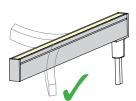


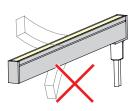
Face to the light surface fold the strip, the minimum bending diameter is 120mm.



Light surface upwards, the strip is bendable to right or left naturally, the minimum bending diameter is 120mm.

Bending direction Profile





Incorrect bending way



Face to the side surface, (as the picture shows) Do not bend downward to damage the strip.



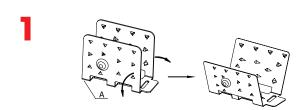
Face to the side surface, (as the picture shows) Do not bend upward to damage the strip.



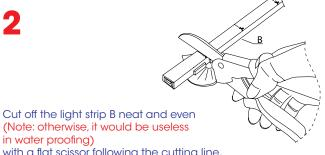
(as the picture shows)
please do not twist
the strip, or it will be
damaged.



CUTTING AND CONNECTING METHOD OF SIDE-VEIW NEONFLEX LED STRIP End cap with cables | Size 11x20mm

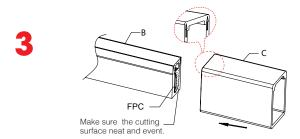


Force apart the two sides of metal clip A outwards around 20 degree according to the direction of arrow with hands.

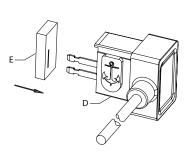


(Note: otherwise, it would be useless in water proofing)

with a flat scissor following the cutting line.



Stick transparent kit C in Neon light strip B according to the direction of arrow, pay more attention to the position of FPC of Neon light strip and the direction of arrow on transparent kit.



Insert the silicon cushion E into thrusting needles on plug D according to the direction of arrow.

