

IPX-10PxxML Series

100W series single output LED driver

Features

- Constant voltage design, ultra thin design.
- 180-264VAC input range.
- · Small volume, low weight, high efficiency.
- · Protections: short circuit/over load/over voltage/over temp.
- Cooling by free air convection.
- Fully encapsulated with IP67 level.
- 100% full load burn-in test.
- 2 years warranty.



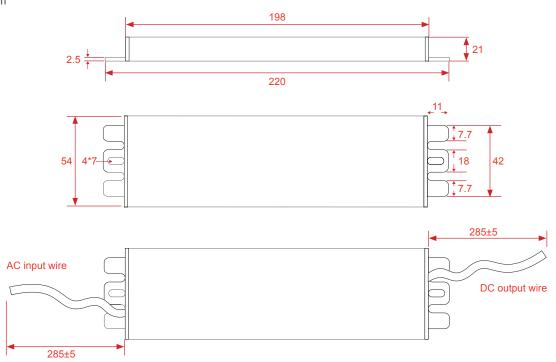
Specification

Model		IPX-10P12ML	IPX-10P24ML	IPX-10P36ML		
Output	DC Voltage	12V	24V	36V		
	Voltage tolerance	±3.0%	±2.0%	±2.0%		
	Rated current	8.5A	4.2A	2.8A		
	Current range	0 ~ 8.5A	0 ~ 4.2A	0 ~ 2.8A		
	Rated power	102W	100.8W	100.8W		
	Ripple&noise	100mVp-p	150mVp-p	150mVp-p		
	Setup, rise, hold up time	800ms, 30ms, 24ms/230VAC				
Input	Voltage range	180 ~ 264VAC 47~63Hz, 126~373VDC				
	AC current	1.8A/115V 1.0A/230VAC				
	Efficiency	88%	88%	88%		
	Inrush current	Cold start 50A/230VAC				
	Leakage current	< 0.75mA/240VAC				
	Overload	Rated output power 115% ~ 135% Start overload protection				
Protection		Protection type: hiccup mode, auto-recovery after fault condition is removed				
	Over voltage	15.8 ~ 18V	30.6 ~ 33.6V	44 ~ 48.6V		
		Protection type: hiccup mode, auto-recovery after fault condition is removed				
	Over temperature	Case temp≥85°C±5°C, Start over temp protection				
		Protection mode: cutoff output, auto-recovery after temperature become normal				
Environment	Working temp., humidity	-20"C ~ +60"C; 20% ~ 90%RH (Please refer to "derating curve")				
	Storage temp., humidity	-40°C ~ +85°C; 10% ~ 95%RH Non-condensing				
	Withstand vibration	10 ~ 500Hz, 5G 10min./1 Cycle, Period for 60min, Each axes				
Safety	Withstand voltage	I/P-O/P: 1.5KVAC I/P-FG: 1.5KVAC O/P-FG: 0.5KVAC				
	Isolation resistance	I/P-O/P: I/P-FG, O/P-FG: 100M Ohms/500VDC				
Fit standard	Safety standard	Compliance to IEC62368-1, UL62368-1, EN62368-1, IEC61347-1, UL61347, EN61347-1				
	EMC standard	Compliance to EN55015 (CISPR22) Class A, GB9254 Class A, EN55014, EN61000-3-2,3				
	MTBF	550K hrs min. MIL-HDBK-217F (25"C)				
Others	Weight/Dimension	220*54*21 mm (L *W*H)				
	Packing	0.5kg / 40pcs / 20.6kg / 0.022m³ / 0.8CUFT				

- All parameters NOT specially mentioned are measured at 230VAC input, rated load and 25°C of ambient temperature.
 Ripple & noise are measured at 20MHz of bandwidth by using a 12' twisted pair-wire terminated with a 0.1uf & 47uf parallel capacitar.
 Tolerance: includes set up tolerance, line regulation and load regulation.



Mechanical specification Unit mm

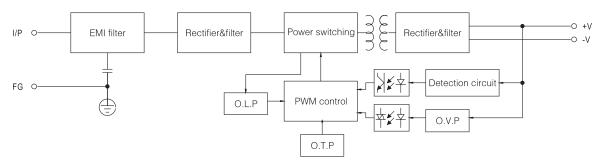


Lead-out wire assigment

Input (Black	three-core)	Output (White two-core)		
Black	AC/L	Red	DC OUTPUT +V	
White	AC/N	Black	DC OUTPUT -V	
Yellow-green	FG ±			

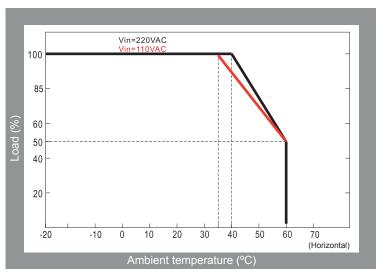
Block diagram







Derating curve



Static characteristics

