

FUS-960D-xxSMT

960W AC/DC switching power supply



GREEN POWER

- UL508, EN 62368 approved.
- Output voltage/Current/Temperature digital display.
- Intelligent detection of output error: Relay and LCD alarm flickering.
- Standard/Din rail mounting dual purpose.
- Easy mounting (one-step installation).
- Full range input with PFC.
- Comply with high efficiency Power 80Plus criterion.
- 92% high efficiency.
- Models with output voltage lower than 130VDC are build-in output stability monitor.
- Split rail & Series connection possible.
- · Fan cooling.
- 100% burn-in test.
- 2 years warranty.
- Output modify range: 5V~60VDC.

General specifcations

Input		Output			
Input range	90~264VAC	Hold-up time	16ms		
	120~380VDC	Short protection	Re-power on to recover		
Input frequency	47~63Hz	Over load protection	Short-circuit protection		
Inrush current (25°C)	20A/110VAC 40A/220VAC	1A power ready relay contacts are built in VAT module			
Power factor	95% Min.				

Detail specifications

	O/P Volt Adj. ± %	Load (current) 1		Ripple	Line	Load	Efficiency		
Model		Min.	Rated	Max.	& Noise	REG. 2	REG. 3	5	O.V.P
FUS-960D-24SMT	V : +24V ±10%	0A	40A	40A	240mV	±1%	±1%	91% Ref.	31.4 ~ 34.7V
FUS-960D-36SMT	V:+36V±10%	0A	26.6A	26.6A	360mV	±1%	±1%	92% Ref.	47.8 ~ 53.2V
FUS-960D-48SMT	V : +48V ±10%	0A	20A	20A	480mV	±1%	±1%	92% Ref.	64.6 ~ 71.4V



FUS-960D-xxSMT

960W AC/DC switching power supply

Intelligent monitor alarm instructions

- Voltage alarms when output voltage value is not in the range of -10% to +10%.
- · Voltage LCD flickering, open circuit for relay.
- Current alarms when output current value is over 100%.
- Current LCD flickering, open circuit for relay.
- Temperature alarms when monitor panel temperature is lower than -20 or higher than 65 degrees Celsius.
- Temperature LCD flickering, open circuit for relay.
- Relay alarm is normally closed contact. (For the two contacts, short circuit when power source is normal; open circuit when power source is abnormal.)

CE standards

EN 55032, EN 55024,

EN 61000-3-2, EN 61000-3-3,

(EN 61000-4-2, EN 61000-4-3, EN 61000-4-4, EN 61000-4-5, EN 61000-4-6, EN 61000-4-8, EN 61000-4-11)

Heavy Industry level, criteria A LVD: EN 62368-1:2014

Safety standards

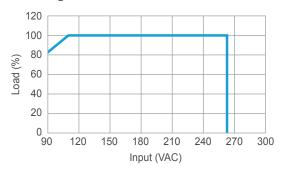




Environments

Operating Temperature	-10 ~ 60°C, Ambient	
Operating Humidity	20 ~ 90% RH, No Condensing	
Storage Temperature	-20 ~ 85°C, Ambient	
Vibration	2G, 10~500Hz, 3 axes	

Derating curve



Note:

- 1. Each output can provide up to maximum load, but total load can not exceed rated output power.
- 2. Line regulation is measured from low line to high line at rated load.
- 3. Load regulation is measured from 20% to 100% of rated load at 220VAC input.
- 4. Ripple & Noise are measured with 20MHz oscilloscope at 220VAC by using a 20cm long 12" twisted pair-wire with a 0.1uF/630V metal capacitor & a 47uF electrolytic capacitor parallel on the test point.
- 5. Efficiency is measured at rated load and 220VAC input.
- 6. Hold-up time is measured at rated load and 220VAC input.
- 7. Output voltage adjustable is measured on 5% of rated load.
- 8. The product uses metal enclosure for cooling. To ensure product lifespan, a clearance of at least 1cm at the side of the product, 2cm at top and bottom of the product should be maintained when installing.
- 9. Fullwat® reserve the right to change specifications at any time without notice.



FUS-960D-xxSMT

960W AC/DC switching power supply

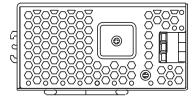
Mechanical details

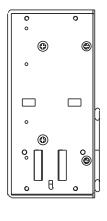
Dimension: 131(H) x 119.2(D) x 63.7(W)

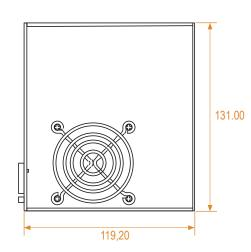
Material: Aluminum


Color: Original aluminum

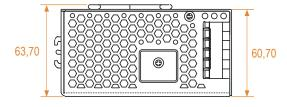
Units: mm











Panel designations

Single	Description	
L	Line terminal Of AC Input (No polarity At DC Input)	
N	Neutral terminal Of AC Input (No polarity At DC Input)	
	Grounding (Earth)	
+	DC Positive Output Terminal	
_	DC Negative Output Terminal	
OUTPUT MONITOR	Voltage/Current/Temperature Display	
V ADJ.	Potentiometer for output Vvoltage	
DC ON	Blue LED indicator	
DC OK	Contact of power functionality relay. Short-circuit is normal; Open circuit is abnormal.	